

MONTHLY PRESSING REPORT Jan-2021

Dear All Cotton Friends,

Gujcot has collected pressing figures from all ginners and compiled data to serve whole trade. In this mission we get valuable support from many of our trade personalities. We Gujcot team is very thankful to all helping hands, who worked directly or indirectly, with their valuable support, we are able to put real time pressing figures. We thank all Gujarat Ginners for their cooperating with Gujcot team to share their pressing figures. We hope the whole Textile value Chain will be benefitted by these data and will help us in future to achieve our goal to serve our cotton trade.

Report Sponsors:

Click on Sponsor's Logo to visit Sponsor's Website





Jaydeep Cotton Fibres Pvt. Ltd.

Creating quality is our business...



Axita Cotton Limited



MONTHLY PRESSING REPORT Jan-2021

Summary

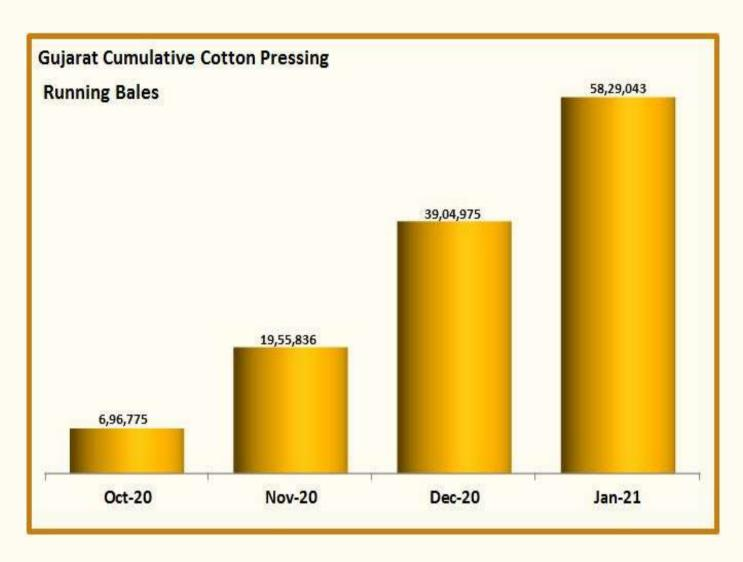
- During the month of January Gujarat has pressed 19,24,068 Bales (S-6 19,20,343 Bales, V-797 3,725 Bales), which is equivalent to total 18,33,524 Bales of 170 Kgs. (Shankar 18,29,974 Bales, V-797 3,550 Bales).
- Cumulative Pressing in running bales till 31st January is 58,24,718 Running Bales of Shankar 6 and 4,325 Running bales of V-797, Total Pressing 58,29,043 Bales. So, the statistical bales of 170 Kg. is 55,50,614 Bales of Shankar 6 and 4,121 Bales of V-797.
- Average pressing per day was 62,067 Running Bales and 59,146 Bales 170 Kg. for 31 days.
- During the month of January Total active ginning factories were 623 (Saurashtra 386, North Gujarat 188, Main Line 38 and Kutch 11).
- CCI Procurement in Gujarat till 31st January 2021 is around 4.05 Lakh Bales.

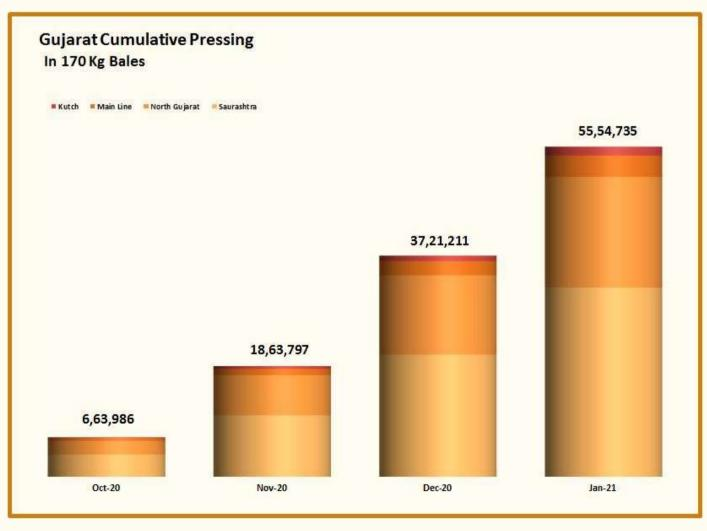


Gujcot Trade Association									
Gujarat Pressing Summary 31-Jan-2021									
2020-21	CUMULATIVE PRESSING (IN 170 Kgs)								
	Jan-20	Jan-20 Dec-20 Jan-21 M/M Change Y/Y Change Y/Y Change (In Bales) (In Bales)							
Shankar 6									
Saurashtra	30,62,743	20,54,822	31,83,557	11,28,735	1,20,814	3.94%			
North Gujarat	15,59,579	13,35,032	18,58,248	5,23,215	2,98,669	19.15%			
Main Line	3,21,522	2,36,854	3,59,831	1,22,977	38,308	11.91%			
Kutch	1,79,439	93,931	1,48,978	55,047	-30,461	-16.98%			
Total	51,23,283	37,20,640	55,50,614	18,29,974	4,27,330	8.34%			
V-797		572	4,121	3,550	4,121				
Total	51,23,283	37,21,211	55,54,735	18,33,524	4,31,452	8.42%			

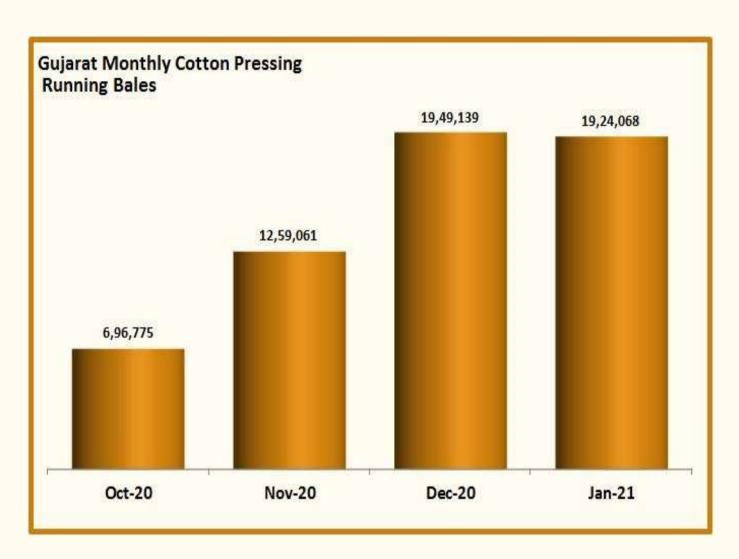
Pressing in Running Bales								
_	As On 31	Jan-2021 (Cu	mulative)	During Jan 2021 (Monthly)				
Zone	Shankar-6	V 797	Total	Shankar-6	V 797	Total		
Saurashtra	33,40,770	500	33,41,270	11,84,475	500	11,84,975		
North Gujarat	19,50,013	3,825	19,53,838	5,49,053	3,225	5,52,278		
Main Line	3,77,600		3,77,600	1,29,050		1,29,050		
Kutch	1,56,335		1,56,335	57,765		57,765		
Total	58,24,718	4,325	58,29,043	19,20,343	3,725	19,24,068		

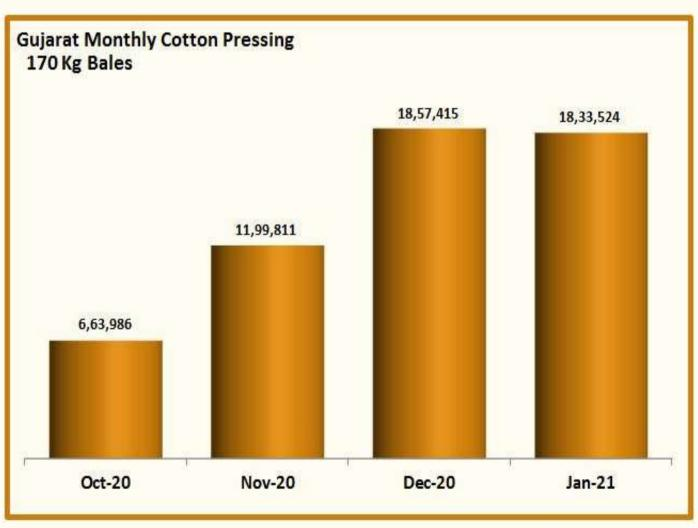




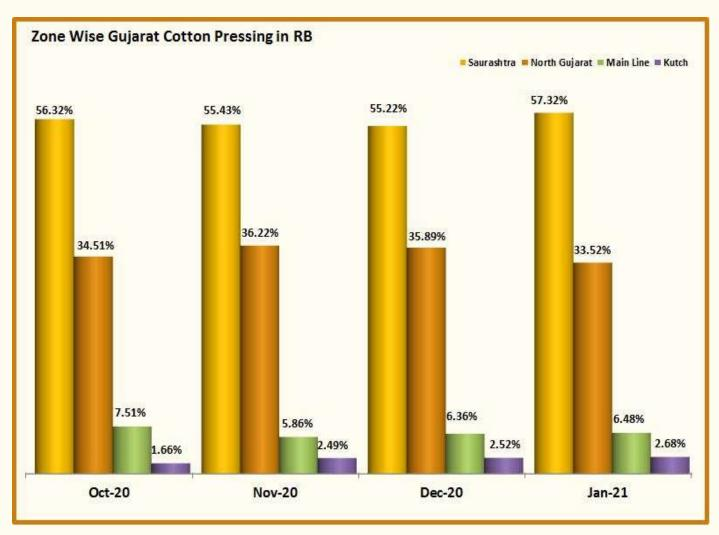


















Saurashtra							
Station	Jan-20	Dec-20	Jan-21	MoM Change	YoY Change	Fact. In Operation	
Amreli	1,68,720	1,09,500	1,92,850	83,350	24,130	27	
Babra	2,03,200	95,800	1,73,250	77,450	-29,950	25	
Botad	3,34,700	2,59,500	3,86,430	1,26,930	51,730	38	
Chotila	71,246	59,395	82,490	23,095	11,244	4	
Chuda	14,500	6,000	9,000	3,000	-5,500	3	
Damnagar	7,400	4,700	6,700	2,000	-700	2	
Dhasa	3,55,700	2,07,500	3,25,900	1,18,400	-29,800	36	
Dhoraji-Upleta	30,900	28,600	41,100	12,500	10,200	4	
Dhrangadhra-Halvad	1,49,200	1,36,200	1,83,900	47,700	34,700	14	
Gariyadhar	22,500	18,500	34,500	16,000	12,000	5	
Gondal	1,28,500	64,850	1,05,900	41,050	-22,600	14	
Jamkandorna	13,000	7,000	14,100	7,100	1,100	2	
Jamnagar-Falla	2,17,014	1,24,100	2,12,150	88,050	-4,864	26	
Jasdan	85,900	76,300	1,02,200	25,900	16,300	12	
Jetpur	25,000	20,000	30,500	10,500	5,500	2	
Kuvadava	18,900	12,200	16,800	4,600	-2,100	2	
Lakhtar	13,600	8,200	12,600	4,400	-1,000	4	
Limbdi	29,400	17,300	29,300	12,000	-100	5	
Mahuva	98,000	71,600	1,01,200	29,600	3,200	13	
Manavadar	1,40,860	97,950	1,62,550	64,600	21,690	36	
Morbi	94,600	56,400	1,06,600	50,200	12,000	11	
Palitana	15,000	14,000	18,000	4,000	3,000	3	
Porbandar	5,500	1,500	2,000	500	-3,500	1	
Rajula	30,100	25,500	32,000	6,500	1,900	3	
Savarkundala	17,800	18,500	24,700	6,200	6,900	3	
Shapar	90,100	64,600	92,600	28,000	2,500	8	
Surendranagar	1,05,500	84,500	1,23,500	39,000	18,000	5	
Talaja	1,44,050	97,450	1,30,950	33,500	-13,100	19	
Tankara-Neknam	2,53,000	1,60,100	2,74,200	1,14,100	21,200	30	
Targhadi	81,800	48,900	74,700	25,800	-7,100	9	
Tramba-Sardhar	22,000	18,000	24,000	6,000	2,000	1	
Una	52,400	32,500	44,000	11,500	-8,400	6	
Wankaner	1,73,900	1,09,150	1,70,600	61,450	-3,300	13	
TOTAL	32,13,990	21,56,295	33,41,270	11,84,975	1,27,280	386	



MONTHLY PRESSING REPORT Jan-2021

North Gujarat								
Station	Jan-20	Dec-20	Jan-21	MoM Change	YoY Change	Fact. In Operation		
Visnagar	1,05,100	72,700	92,300	19,600	-12,800	8		
Vijapur-Mansa	2,51,900	1,97,200	2,91,500	94,300	39,600	32		
Harij	1,40,020	91,530	1,29,200	37,670	-10,820	20		
Radhanpur	34,800	32,600	46,200	13,600	11,400	5		
Idar-Sabarkantha	9,326	5,965	11,363	5,398	2,037	3		
Idar-Raiya								
Himmatnagar	27,300	34,400	48,600	14,200	21,300	4		
Vadali-Sadatpura	3,500	9,600	16,600	7,000	13,100	3		
Khedbrahma								
Kapadwanj	31,000	20,000	25,000	5,000	-6,000	1		
Viramgam	32,224	21,100	27,625	6,525	-4,599	7		
Kadi	9,22,800	8,68,400	11,89,050	3,20,650	2,66,250	83		
Mandal-Bahucharaji	9,200	4,500	5,500	1,000	-3,700	1		
Bavla	8,300	4,070	10,600	6,530	2,300	2		
Dholka	24,650	8,850	13,450	4,600	-11,200	4		
Dhandhuka	28,575	26,445	40,550	14,105	11,975	13		
Talod	7,900	4,200	6,300	2,100	-1,600	2		
TOTAL	16,36,595	14,01,560	19,53,838	5,52,278	3,17,243	188		



Jaydeep Cotton Fibres Pvt. Ltd.

Creating quality is our business...



Main Line								
Station	Jan-20	Dec-20	Jan-21	MoM Change	YoY Change	Fact. In Operation		
Karjan	49,150	29,600	42,400	12,800	-6,750	3		
Dabhoi	3,650	2,400	5,800	3,400	2,150	1		
Golagamdi	3,000	2,100	6,000	3,900	3,000	1		
Handod	32,300	34,000	45,200	11,200	12,900	4		
Bodeli	73,700	50,200	79,550	29,350	5,850	9		
Kosindra	16,600	11,300	22,300	11,000	5,700	2		
Pavijetpur	15,700	11,000	20,800	9,800	5,100	2		
Kaledia	81,300	68,050	87,150	19,100	5,850	5		
Palej	9,500	4,500	13,000	8,500	3,500	2		
Bharuch	3,000	1,900	3,000	1,100		1		
Mandala	8,000	7,800	11,000	3,200	3,000	1		
Nizar	19,000	12,000	14,500	2,500	-4,500	1		
Hansot	2,500	200	900	700	-1,600	1		
Badalpur	10,400	9,400	12,500	3,100	2,100	1		
Sinor	2,200		700	700	-1,500	1		
Olpad	400	100	300	200	-100	1		
Valiya	7,000	4,000	7,000	3,000		1		
Samlaya			5,500	5,500	5,500	1		
TOTAL	3,37,400	2,48,550	3,77,600	1,29,050	40,200	38		

Kutch							
Station	Jan-20	Dec-20	Jan-21	MoM Change	YoY Change	Fact. In Operation	
Abdasa	9,200	7,500	11,000	3,500	1,800	1	
Anjar	1,20,600	65,520	1,07,655	42,135	-12,945	6	
Bhuj	22,700	4,550	6,400	1,850	-16,300	1	
Mandvi	27,300	17,000	26,600	9,600	-700	2	
Nakhatrana							
Rapar	8,500	4,000	4,680	680	-3,820	1	
TOTAL	1,88,300	98,570	1,56,335	57,765	-31,965	11	





MONTHLY PRESSING REPORT Nov-2020

Again Team Gujcot thanks our direct and indirect helpers.

For Data Collection For Data Verification

We are thankful to We are thankful to

Shri Manishbhai - Anjar Shri Jatinbhai - Vijapur

Shri Mukeshbhai Purohit Shri Sujalbhai

Nileshbhai - Manager SGA Shri Pravinbhai

Premjibhai - Manavadar Shri Jagdishbhai Soni

Kalpeshbhai - Manager Shri Chetanbhai Shree Gita Group - Morbi

Gujcot Trade Association Shri Kishorbhai - Talaja

Shri Jayntibhai -Botad

Once again thanks to whole Gujarat Cotton value chain for their co-operation.

For, Gujcot Trade Association For, Gujcot Trade Association

Akash Shah Ajay Shah

[President] [Secretary]

Report Sponsors:

Click on Sponsor's Logo to visit Sponsor's Website





Jaydeep Cotton Fibres Pvt. Ltd.

Creating quality is our business...

